

July 31, 2024

Indoco announced its Goa Plant II & III received 'Form 483' with seven observations.

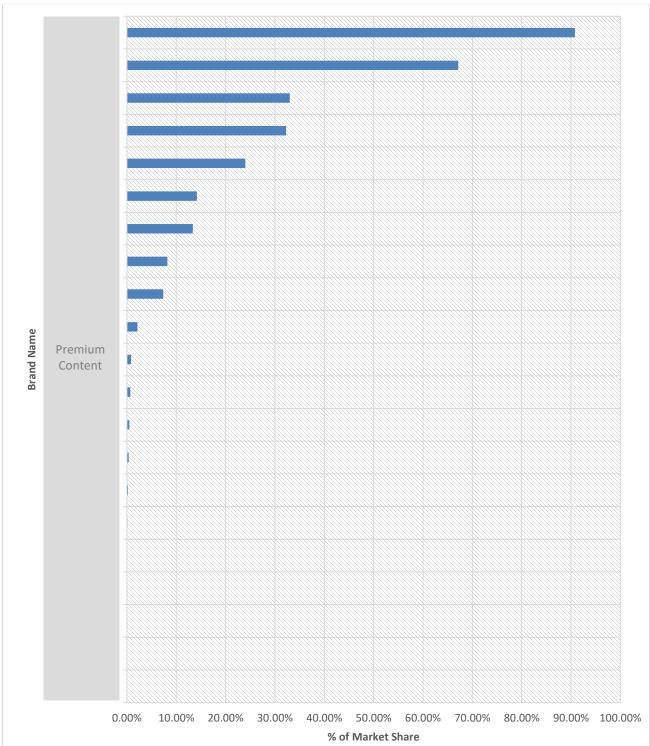
Indoco Remedies in its press release announced that, its Goa Plant II & III (Goa Plant-II & III, L-32,33,34, Verna Industrial Area, Verna, Goa, India) received 'Form 483' with seven observations. This is 1 of the 2 USFDA approved facilities owned by the company. Indoco manufactures of the total 27 formulation products manufactured for the US market in this facility. This facility manufactures Oral Solids, Injectable and Ophthalmic products.

- 1. of the top 5 products manufactured by Indoco for US market are manufactured in this facility.
- 2. of the Products manufactured at this facility are partnered/contract manufactured products.
- 3. of the products manufactured at this facility are backed by other facilities.

In terms of revenue impact,	this facility contributes	(excluding sales of the products backed by other
facilities) of total Indoco's U	IS sales (including partnered	products). The facility has been under 'OAI' status
since 2023. Given the	contribution to overall sales	, the worst-case impact on revenue (assuming an
import alert) is		



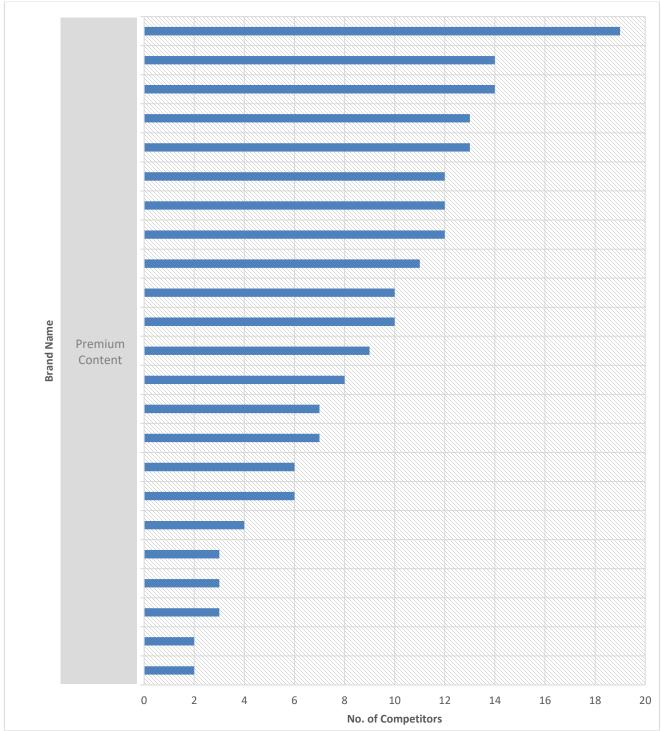
Chart 1
INDOCO'S PRODUCT WISE MARKET SHARE



Note: Market share calculated based on 12 months sale ended in December 2023



Chart 2
PRODUCT WISE COMPETITION LANDSCAPE



Note: No of competitors counted as of today

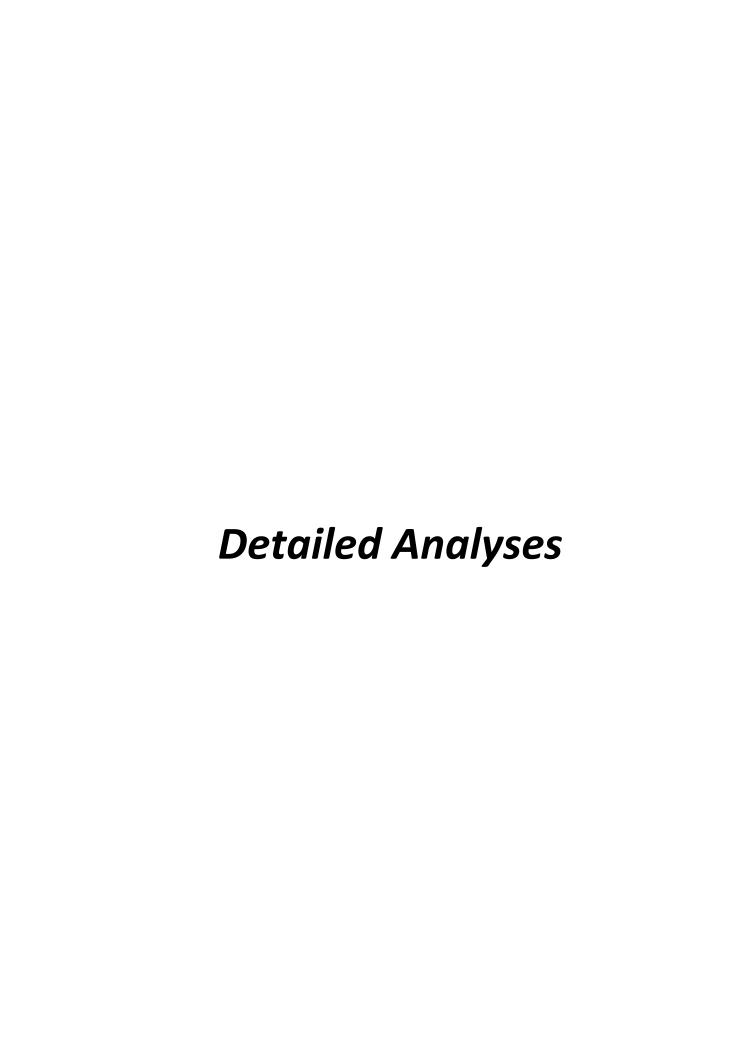




Table 1 LOW COMPETITION PRODUCTS - CONTRACT MANUFACTURED

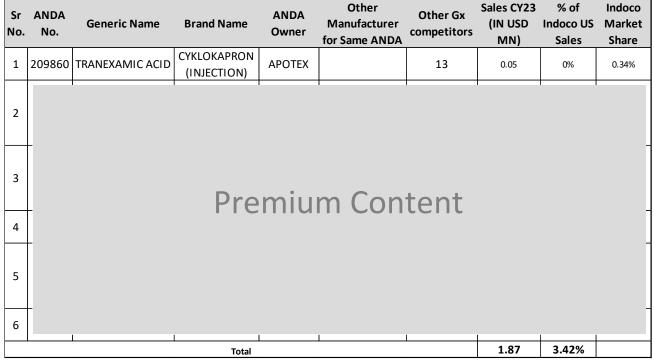
Sr. No.	ANDA No.	Generic Name	Brand Name	ANDA Owner	Other Manufacturer for Same ANDA	Other Gx competitors	Other ANDA Developers	Sales CY23 (IN USD MN)	% of Indoco US Sales	Indoco Market Share
1	77700	LEVOFLOXACIN	QUIXIN (OPHTHALMIC)	RISING		SAPTALIS PHARMS, WATSON	None	N/A	N/A	N/A
2										
3				Pre	miur	n Co	ntent			
4										_
5										
	Total									

* Cos highlighted in red are Indian listed companies Source:- GenUS, Research Delta Advisors Note: Sales as per Medicaid Drug Rebate Program

Market share is Indoco's share of total generic sale of respective RLD



Table 2
COMMODITIZED PRODUCTS - CONTRACT MANUFACTURED



Source:- GenUS, Research Delta Advisors Note: Sales as per Medicaid Drug Rebate Program

Market share is Indoco's share of total generic sale of respective RLD



Table 3 **LOW COMPETITION PRODUCTS - OWN PRODUCTS**

Sr. No.	ANDA No.	Generic Name	Brand Name	ANDA Owner	Other Gx competitors	Other ANDA Developers	Sales CY23 (IN USD MN)	% of Indoco US Sales	Indoco Market Share
1	209898	APIXABAN	ELIQUIS (TABLET)	INDOCO REMEDIES	ACCORD HLTHCARE, HETERO, <u>SUN PHARMA</u>	CIPLA, BIOCON, MSN LABS, SANOFI, AJANTA PHARMA, MICRO LABS, DR REDDY'S, BLISS GVS PHARMA, MYLAN, UMEDICA, AIZANT, DELEXCEL PHARMA, ZYDUS CADILA, ECRON ACUNOVA, SLAYBACK PHARMA, MACLEODS, BAROQUE PHARMA, JEEVAN SCIENTIFIC, MANKIND PHARMA, CENTAUR PHARMA, FTF PHARMA,	N/A	N/A	N/A
	Total						0.00	0.00	

^{*} Cos highlighted in red are Indian listed companies

Source:- GenUS, Research Delta Advisors

Note: Sales as per Medicaid Drug Rebate Program Market share is Indoco's share of total generic sale of respective RLD



Table 4
COMMODITIZED PRODUCTS – OWN PRODUCTS

	ANDA ApplNo	Generic Name	Brand Name	ANDA Owner		Other Gx competitors	Sales CY23 (IN USD MN)	% of Indoco US Sales	Indoco Market Share
1	204467	ALLOPURINOL	ZYLOPRIM (TABLET)	INDOCO REMEDIES	(1)INDOCO REMEDIES, Unit-I (2)HERITAGE PHARMA, New Jersey	12	5.40	9.91%	24.00%
2	_	·					'		
3									
5									
6									
7		Premium Content							
8	_								
9	_								
10	_								
11	_								
12							ı		
				Total					

Source:- GenUS, Research Delta Advisors

Note: Sales as per Medicaid Drug Rebate Program

Market share is Indoco's share of total generic sale of respective RLD



Table 3 GOA FACILITY INSPECTION HISTORY

Date	Classification
28-02-2023	Official Action Indicated (OAI)
21-11-2018	Voluntary Action Indicated (VAI)
04-09-2016	Official Action Indicated (OAI)